18/10/23

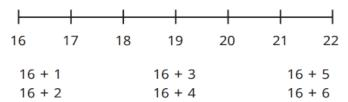
Year 2 Maths Homework

Year 2

Please complete the following sheet.

Add across a 10

1 a) Use the number line to work out the additions.

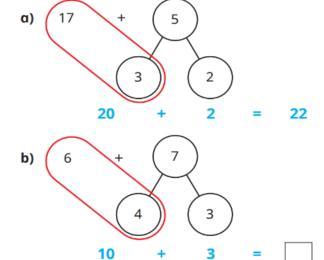


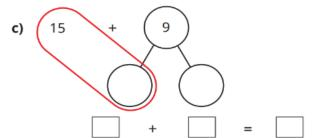
b) Work out 16 + 7

Talk to a partner about how you did it.



2 Use number bonds to complete the additions. The first one has been done for you.






Work out the additions.

4 Which two pictures show 10?



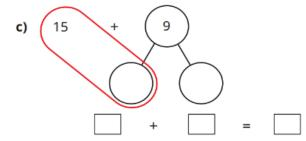






What is the same about the two pictures? What is different?

Add across a 10



- 3 Work out the additions.
 - **a)** 14 + 9

d) 7 + 15

b) 18 + 4

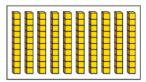
e) 4 + 19

c) 19 + 6

- **f)** 18 + 3
- 4 Which two pictures show 10?









What is the same about the two pictures? What is different?

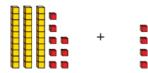


5 Work out the additions.

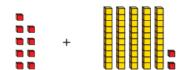
a)



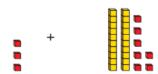
b)



c)



d)



- 6 Work out the additions
 - **a)** 25 + 6
- **d)** 3 + 27
- **g)** 54 + 8

- **b)** 38 + 4
- **e)** 74 + 9
- **h)** 4 + 58

- **c)** 9 + 52
- **f)** 64 + 9