Phase 3 Phonics Activity Booklet

Name _____





Word and Picture Matching

Tricky Words Word Search

h	j	t	m	е	l	h	W	j	h	С	0	
y	h	V	х	х	w	y	t	y	α	u	i	
y	h	S	g	Z	С	0	h	g	r	S	b	
0	е	b	α	l	l	n	е	b	е	k	0	
u	r	f	S	0	r	t	y	l	y	р	i	
y	t	l	h	l	е	k	h	W	е	r	f	
d	n	α	е	q	h	е	V	С	l	f	С	
j	u	y	j	С	f	m	α	f	b	f	k	
Z	р	Z	С	n	0	t	W	W	m	g	b	
S	k	W	d	l	е	х	е	α	у	q	d	
i	r	b	е	S	k	n	r	S	n	k	n	
V	h	b	Z	y	d	g	h	d	е	t	х	
he			be				was					
she			you				all					
we			are				they					

her

me

Phase 3 Phonics Activity Booklet

my

Sentence Substitution

Swap the underlined word with a word in the box to change the sentence.

Carl sat down on the <u>carpet</u>.

The <u>sheep</u> are in the shed.

I can see a <u>toad</u> on the road.


She has had lots of books.

They might meet in the town.

pool	go	ats	mo	on	boots	
farmy	ard	chc	ıir	fish	car	

Word and Picture Matching

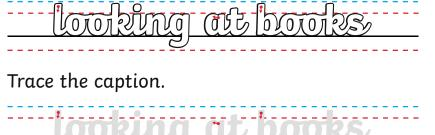




Caption Handwriting

looking at books

Trace the caption.



Write the caption using the guides below.

_____ŧ_____

_ _ _ _ _ _ _ _ _ _ _ _ _ _ _ _ _ _ _

Can you write the caption on your own?

Caption Handwriting

the light of a torch

Trace the caption.

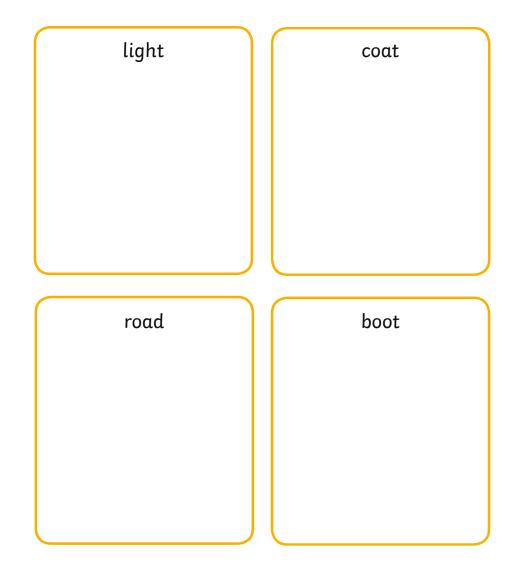
the light of a torch Trace the caption. the light of a torc Write the caption using the guides below. -----Can you write the caption on your own?

Word and Picture Matching



Read and Draw

Read the words and draw the pictures.



Caption Handwriting

digging in the soil

Trace the caption.

race the cuption.
<u>digging in the soil</u>
Trace the caption.
<u>digging in the soil</u>
Write the caption using the guides below.

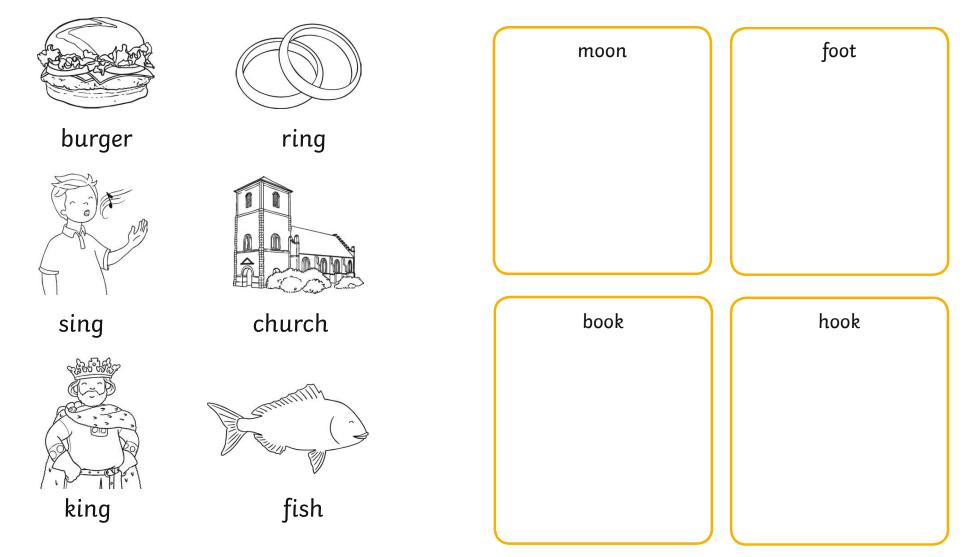
Can you write the caption on your own?

Spot the Digraph

Colour in all the things that have ng in them.

Read and Draw

Read the words and draw the pictures.



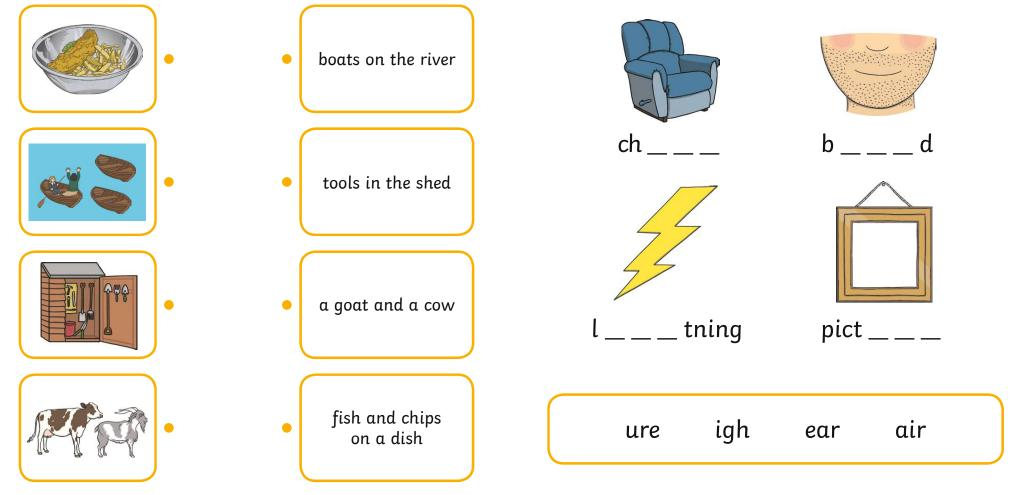
6

Pictures and Captions Matching

Draw lines to match the pictures to the captions.

Missing Trigraphs

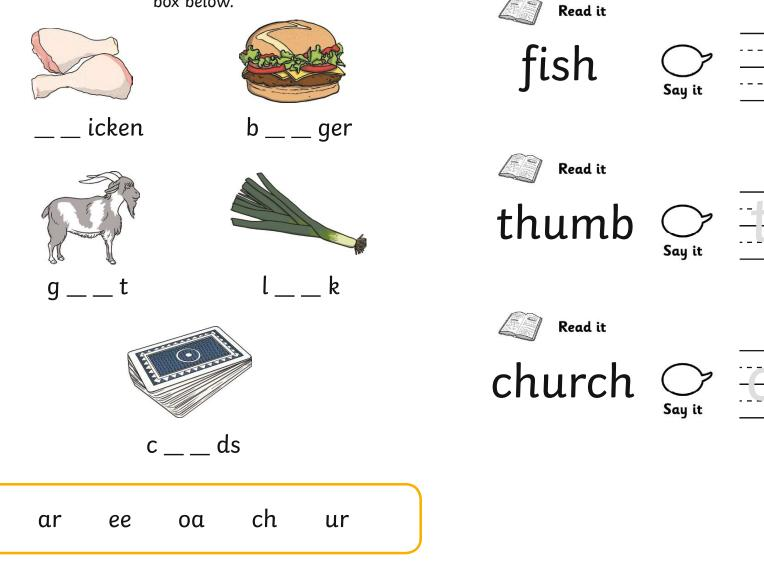
Fill in the missing trigraph by choosing from the box below.



7

Missing Digraphs

Fill in the missing digraph by choosing from the box below.



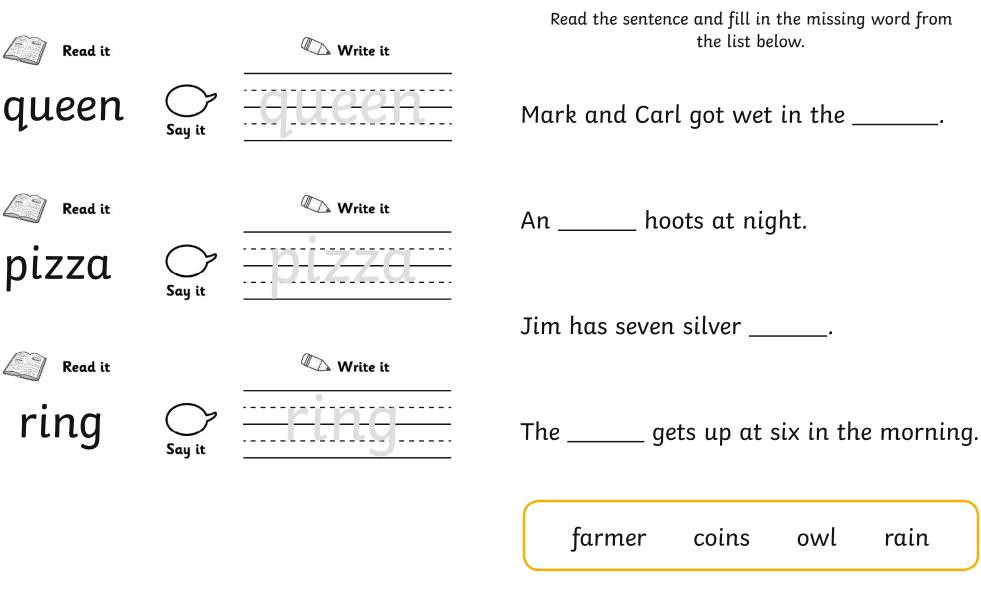
Write the Word

Write it

Write it

Write it

Write the Word



Find the Word