
Reception Math's Home Learning Activities

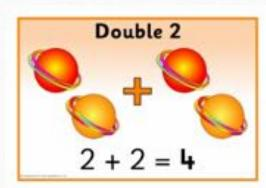
Week 8: 01.03.21-05.03.21

Welcome to your last week of home learning!

This week you will learn how to:

- Doubling numbers
- Halving numbers





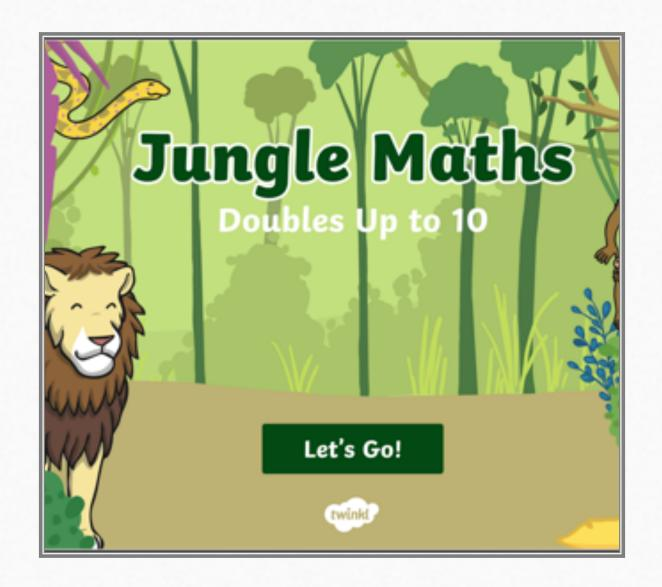
Monday 1st March 2021

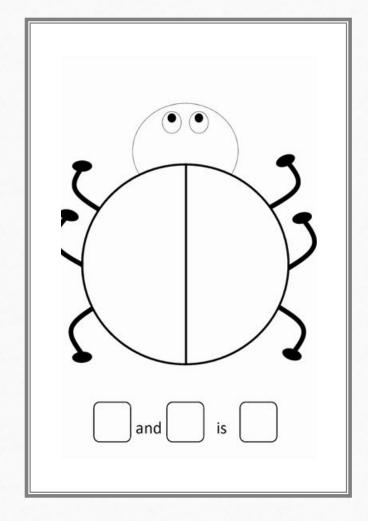
Doubling Numbers:

https://www.youtube.com/watch?v=JNJ_OtkLyvs

Now play the following game:

https://www.twinkl.co.uk/go/resource/T-GO-03-doubles-up-to-10





Tuesday 2nd March 2021

Doubling Numbers:

Draw a blank ladybird in your books, can you put spots on your ladybird to


show the following:

Double 4

Double 7

Double 2

Double 6



https://www.youtube.com/watch?v=wWfrgXpZjCA

Wednesday 3rd March 2021

Halving numbers:

Watch the following video about how to half numbers then have a go at playing the sharing game.

https://www.youtube.com/watch?v=TCQGhbJ-YHo

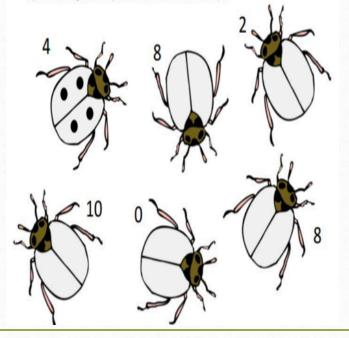
https://pbskids.org/curiousgeorge/busyday/dogs/



Thursday 4th March 2021

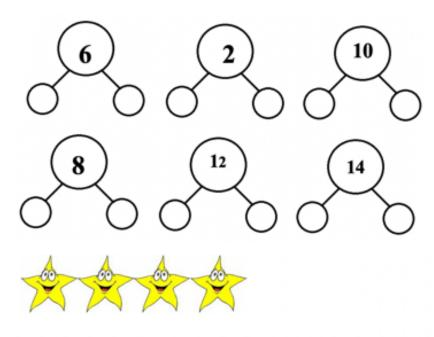
Halving numbers:

Halving means to split things into two equal amounts. Half each number shown and draw that many spots on the wing of each ladybird. The first one has been done for you.




Halving diagrams

Use cubes to find the halves of the amounts below. Remember to divide them into two groups.



Half of 4 is



Friday 5th March 2021

Who's ready for some challenge today?



