Reception Literacy Homework

Assalamu'alaykum Dear Parents,

During the winter holiday, we would like you to support your child with their homework:

- Write one sentence everyday about what you did during your holiday. We will expect you to write at least one sentence per day. Remember to use capital letters, finger spaces and full stops.
- Practice your letter formation (See below).
- Are you ready for a challenge? Practice 'cursive handwriting' (See instructions below)
- It is imperative that you read with your child 15 minutes per day.
- Recite Surah Fatiha, Al-Ikhlas, Al-Falaq, An-Naas, Ayatul Kursi every day.
- Ensure you recite all your duaas: Before/After eating, before/after toilet, sleeping/waking up every day.
- Practice writing the 'high frequency' words in your homework book.

the			
and			
a			
to			
said			
in			

Jazakumullah Khair and have a lovely break:)

Letter Formation Practice Sheet



Assalamu'alaykum Dear Parents,

Introduction to cursive handwriting

We will be introducing cursive handwriting for children who can now form their letters. We recommend the following website to start practising with your child.

Google: Teach handwriting

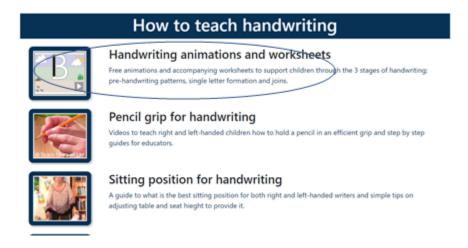


Click Resources



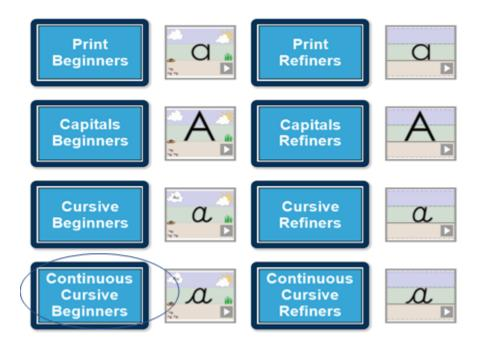
left of 'How to teach handwriting'


Click on the image to the



Next click on the image to the left of 'Handwriting animations and worksheets'

Click on the box below Handwriting – Stage 2 'Continuous cursive beginners





Click on 'choice 3'

At Teach Children we teach the letters in groups/families, based on how they are formed, not alphabetical order. **Complete the worksheets at your own pace.**

Jazakumullah Khair and enjoy©